# **Brand Finance**®





# Retail 50 50 2019

The annual report on the most valuable and strongest retail brands March 2019

# **About Brand Finance.**

Brand Finance is the world's leading independent brand valuation and strategy consultancy.

Brand Finance was set up in 1996 with the aim of 'bridging the gap between marketing and finance'. For more than 20 years, we have helped companies and organisations of all types to connect their brands to the bottom line.

We pride ourselves on four key strengths:

- + Independence
- + Transparency
- + Technical Credibility
- + Expertise

We put thousands of the world's biggest brands to the test every year, evaluating which are the strongest and most valuable.

Brand Finance helped craft the internationally recognised standard on Brand Valuation – ISO 10668, and the recently approved standard on Brand Evaluation – ISO 20671.



# **Get in Touch.**

# For business enquiries, please contact: Richard Haigh

Managing Director rd.haigh@brandfinance.com

# For media enquiries, please contact: Sehr Sarwar

Senior Communications Manager s.sarwar@brandfinance.com

# For all other enquiries, please contact: enquiries@brandfinance.com

+44 (0)207 389 9400

For more information, please visit our website: www.brandfinance.com



linkedin.com/company/brand-finance



twitter.com/brandfinance



facebook.com/brandfinance

# **Brand Finance**®

Global Forum 2019

# **Understanding the Value of Geographic Branding 2 April 2019**

Join us at the Brand Finance Global Forum, an action-packed day-long event at the Royal Automobile Club in London, as we explore how geographic branding can impact brand value, attract customers, and influence key stakeholders.

www.brandfinance.com/events

# Contents.

About Brand Finance	2
Get in Touch	2
Request Your Brand Value Report	4
<b>Brand Valuation Methodology</b>	5
Foreword	•
Brand Finance Retail 50 (USD m)	12
Regional Analysis	14
Sector Reputation Analysis	16
Brand Strength Analysis	18
Definitions	20
Consulting Services	22
<b>Brand Evaluation Services</b>	23
<b>Communications Services</b>	24
<b>Brand Finance Network</b>	26

Brand Finance Retail 50 March 2019 3

# Request Your Brand Value Report.

A Brand Value Report provides a complete breakdown of the assumptions, data sources, and calculations used to arrive at your brand's value.

Each report includes expert recommendations for growing brand value to drive business performance and offers a cost-effective way to gaining a better understanding of your position against competitors.

#### **What is a Brand Value Report?**

#### **Brand Valuation Summary**

- + Internal understanding of brand
- + Brand value tracking
- + Competitor benchmarking
- + Historical brand value

#### **Brand Strength Index**

- + Brand strength tracking
- + Brand strength analysis
- + Management KPIs
- + Competitor benchmarking

#### **Royalty Rates**

- + Transfer pricing
- + Licensing/franchising negotiation
- + International licensing
- + Competitor benchmarking

#### **Cost of Capital**

+ Independent view of cost of capital for internal valuations and project appraisal exercises

#### **Customer Research**

+ Utilities + Tech
+ Insurance + Auto
+ Banks + Hotels
+ Telecoms + Beers
+ Airlines + Oil & Gas

For more information regarding our Brand Value Reports, please contact:

enquiries@brandfinance.com

# What are the benefits of a Brand Value Report?



Insight



**Strategy** 



Benchmarking



**Education** 



Communication



**Understanding** 

# **Brand Valuation Methodology.**

Brand Finance calculates the values of the brands in its league tables using the Royalty Relief approach – a brand valuation method compliant with the industry standards set in ISO 10668.

This involves estimating the likely future revenues that are attributable to a brand by calculating a royalty rate that would be charged for its use, to arrive at a 'brand value' understood as a net economic benefit that a licensor would achieve by licensing the brand in the open market.

#### The steps in this process are as follows:

- 1 Calculate brand strength using a balanced scorecard of metrics assessing Marketing Investment, Stakeholder Equity, and Business Performance. Brand strength is expressed as a Brand Strength Index (BSI) score on a scale of 0 to 100.
- 2 Determine royalty range for each industry, reflecting the importance of brand to purchasing decisions. In luxury, the maximum percentage is high, in extractive industry, where goods are often commoditised, it is lower. This is done by reviewing comparable licensing agreements sourced from Brand Finance's extensive database.
- 3 Calculate royalty rate. The BSI score is applied to the royalty range to arrive at a royalty rate. For example, if the royalty range in a sector is 0-5% and a brand has a BSI score of 80 out of 100, then an appropriate royalty rate for the use of this brand in the given sector will be 4%.
- 4 Determine brand-specific revenues by estimating a proportion of parent company revenues attributable to a brand.
- **5** Determine forecast revenues using a function of historic revenues, equity analyst forecasts, and economic growth rates.
- **6** Apply the royalty rate to the forecast revenues to derive brand revenues.
- **7** Brand revenues are discounted post-tax to a net present value which equals the brand value.



# **Brand Strength Index (BSI)**

Brand strength expressed as a BSI score out of 100.



# **Brand Royalty Rate**

BSI score applied to an appropriate sector royalty range.



#### **Brand Revenues**

Royalty rate applied to forecast revenues to derive brand value.



#### **Brand Value**

Post-tax brand revenues discounted to a net present value (NPV) which equals the brand value.

#### Disclaim

Brand Finance has produced this study with an independent and unbiased analysis. The values derived and opinions produced in this study are based only on publicly available information and certain assumptions that Brand Finance used where such data was deficient or unclear. Brand Finance accepts no responsibility and will not be liable in the event that the publicly available information relied upon is subsequently found to be inaccurate. The opinions and financial analysis expressed in the report are not to be construed as providing investment or business advice. Brand Finance does not intend the report to be relied upon for any reason and excludes all liability to any body, government or organisation.

4 Brand Finance Retail 50 March 2019

Brand Finance Retail 50 March 2019

# Foreword.



**David Haigh**CEO. Brand Finance

What is the purpose of a strong brand: to attract customers, to build loyalty, to motivate staff? All true, but for a commercial brand at least, the first answer must always be 'to make money'.

Huge investments are made in the design, launch, and ongoing promotion of brands. Given their potential financial value, this makes sense. Unfortunately, most organisations fail to go beyond that, missing huge opportunities to effectively make use of what are often their most important assets. Monitoring of brand performance should be the next step, but is often sporadic. Where it does take place, it frequently lacks financial rigour and is heavily reliant on qualitative measures, poorly understood by non-marketers.

As a result, marketing teams struggle to communicate the value of their work and boards then underestimate the significance of their brands to the business. Sceptical finance teams, unconvinced by what they perceive as marketing mumbo jumbo, may fail to agree necessary investments. What marketing spend there is, can end up poorly directed as marketers are left to operate with insufficient financial guidance or accountability. The end result can be a slow but steady downward spiral of poor communication, wasted resources, and a negative impact on the bottom line.

Brand Finance bridges the gap between marketing and finance. Our teams have experience across a wide range of disciplines from market research and visual identity to tax and accounting. We understand the importance of design, advertising, and marketing, but we also believe that the ultimate and overriding purpose of brands is to make money. That is why we connect brands to the bottom line.

By valuing brands, we provide a mutually intelligible language for marketing and finance teams. Marketers then have the ability to communicate the significance of what they do, and boards can use the information to chart a course that maximises profits. Without knowing the precise, financial value of an asset, how can you know if you are maximising your returns? If you are intending to license a brand, how can you know you are getting a fair price? If you are intending to sell, how do you know what the right time is? How do you decide which brands to discontinue, whether to rebrand and how to arrange your brand architecture? Brand Finance has conducted thousands of brand and branded business valuations to help answer these questions.

Brand Finance's research revealed the compelling link between strong brands and stock market performance. It was found that investing in highly-branded companies would lead to a return almost double that of the average for the S&P 500 as a whole

Acknowledging and managing a company's intangible assets taps into the hidden value that lies within it. The following report is a first step to understanding more about brands, how to value them and how to use that information to benefit the business.

The team and I look forward to continuing the conversation with you.

# Amazon Continues to Storm Ahead as World's Most Valuable Retail Brand.

- + Tech giant Amazon lunges further into retail space, defending title as world's most valuable retail brand, brand value US\$187.9 billion, AAA- brand strength rating
- + Stark contrast in China: Alibaba up 51% to US\$14.6 billion, JD.com down 42% to US11.4 billion
- + US giant Lowe's jumps three spots to 4<sup>th</sup> place, growing 49% to US\$23.9 billion, closing gap with rival Home Depot
- + Canada's Circle K fastest growing, up 60% to US\$5.9 billion
- + 7-Eleven is strongest retail brand, 85.9 out of 100 BSI score

6 Brand Finance Retail 50 March 2019

Brand Finance Retail 50 March 2019

# **Executive Summary.**



### **Amazon in prime spot**

Amazon remains the standout brand in the Brand Finance Retail 50 2019 ranking, growing 25% to US\$187.9 billion, and holds its position as the world's most valuable retail brand.

Amazon's ever-diversifying portfolio is leaving its retail competitors even further behind. The recent announcement of Amazon's new grocery store business across the US immediately hit rival retailers shares including multinational giant Walmart (brand value up 10% to US\$67.9 billion) and supermarket chain Kroger (up 8% to US\$5.6 billion).

The dominance of Amazon is undeniable with its brand value totaling more than the following five brands in the ranking combined: Walmart, Home Depot (up 39% to US\$47.1 billion), **Lowe's** (up 49% to US\$23.9 billion), IKEA (up 11% to US\$21.5 billion) and CVS Health (3% to US\$21.3 billion).

Amazon's CEO, Jeff Bezos, took the top spot on Brand Finance's inaugural Brand Guardianship Index study. However, the mixed public reception of his recently announced high-profile divorce poses a reputational challenge for Bezos and brand Amazon as a whole. If mishandled, the separation process could cost the brand well in excess of US\$10 billion; with the expectation that the range of loss could be between 5%-10% of Amazon's current brand value.

**Amazon** is continuing to grow at an unprecedented rate, through snapping up more strategic acquisitions across a huge variety of businesses: from home security brand Ring to online pharmacy retailer PillPack. **Amazon's dominance over** the retail space emphasises the strength of the e-commerce giant as it leaves competitors in the traditional bricks and mortar space lagging further behind.

**David Haigh** CEO. Brand Finance

# **Home Depot vs Lowe's**

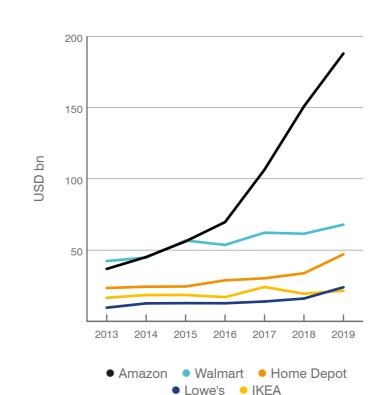
Rival US home improvement retailers, Home Depot and Lowe's, have both boosted their brand value, increasing 39% to US\$47.1 billion and 49% to US\$23.9 billion respectively. This increase is fuelled by a number of factors in the market including: income growth; lower federal tax rates: and continued home price appreciation.

Lowe's 7<sup>th</sup> to 4<sup>th</sup> jump could be attributed to the appointment of a new CEO, Marvin Ellison, who has made big changes within the brand, from changing his executive team to shutting underperforming stores. As Ellison continues to put his stamp on Lowe's, the brand has the potential to further reduce the gap with Home Depot.

### **JD.com lagging behind Alibaba**

China's Alibaba (up 51% to US\$14.6 billion) and JD.com (down 42% to \$US11.4 billion), ranked 10th and 11th respectively, have had polar opposite shifts in their brand value. Both brands have the pressure of the

#### **Brand Value over Time**



#### **Top 10 Most Valuable Brands**

amazon

2019: **\$187,905m** +24.6% 2018: **\$150,811m** 

Walmart >

2019: **\$67,867m** 2018: **\$61,480m** 



2019: **\$47,056m** 2018: **\$33,748m** 



2019: **\$23,938m** 2018: **\$16,024m** 



2019: **\$21,531m** 2018: **\$19,388m** 

**♥CVS** caremark®

2019: **\$21,254m** 2018: **\$20,603m** 

Costco

2019: **\$17,115m** 

2018: **\$12,182m** 



2019: **\$16,483m** 2018: **\$13.679m** 

+20.5%

Walgreens

2019: **\$15,930m** 2018: **\$15,546m** 



2019: **\$14,607m** 

2018: **\$9,666m** 

Brand Finance Retail 50 March 2019 9 8 Brand Finance Retail 50 March 2019

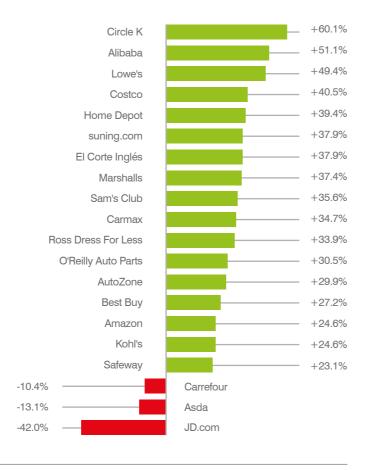
**Executive Summary. Executive Summary.** 

slowing Chinese economy and the US-China trade war to contend with, meaning an uncertain future.

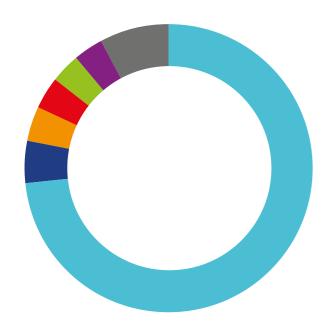
JD.com has had a turbulent year following the high-profile coverage of the CEO's arrest and the reputational damage suffered as a result. This has impacted both its customer base, shrinking for the first time in four years in November 2018, and its shares which fell 6% overnight as news broke. Striving to diversify, the brand has recently announced partnerships with Google Express, to increase its footprint in the US, and with Rakuten to develop drone delivery, however it remains to be seen what the impact of these ventures will have on its brand value in the coming year.

Alibaba is continually looking to diversify its offering with a variety of initiatives: the partnership with NBA China, originally set up in 2012, is now starting to bring NBA content to Alibaba platforms and boost online shopping opportunities for Chinese consumers. Alibaba has forged partnerships with global brands including Starbucks, boosting its delivery and digital presence in China, and Intel, collaborating on hybrid cloud, internet of things, and smart mobility.

#### **BSI Change 2018-2019 (%)**



#### **Brand Value by Country**



Country	Brand Value (USD bn)	% of total
United States	496.7	73.4%
<ul><li>China</li></ul>	32.0	4.7%
<ul><li>Germany</li></ul>	26.4	3.9%
<ul> <li>United Kingdom</li> </ul>	26.0	3.8%
France	22.3	3.3%
<ul><li>Sweden</li></ul>	21.5	3.2%
<ul><li>Others</li></ul>	52.2	7.7%
Total	677.2	100.0%

## Fastest growing is Canada's Circle K Top 10 Strongest Brands

Canadian multinational chain of convenience stores, **Circle K**, is the fastest growing brand in the retail rankings with an impressive 60% increase in brand value to US\$5.9 billion. Circle K posted a 21% increase in revenue in the second quarter of 2018, which can largely be attributed to: the steady increase in fuel prices; the continued roll out of newlybranded branches across more than 4,050 stores in North America and 1.800 stores in Europe: and the completion of the Bloomington acquisition and its Holiday Stationstores network of convenience stores, which total over 500.

#### 7-Eleven is world's strongest retail brand

In addition to calculating overall brand value, Brand Finance also determines the relative strength of brands through a balanced scorecard of metrics evaluating marketing investment, stakeholder equity, and business performance. Along with the level of revenues, brand strength is a crucial driver of brand value.

According to these criteria, 7-Eleven has maintained its position as the world's strongest retail brand. The brand's Brand Strength Index (BSI) score sits at an impressive 85.9 out of 100, with a corresponding AAA rating.

The Japanese-owned US-headquartered brand is now looking towards India for new store openings. With over 2500 convenience stores in Tokyo alone, the brand also has a presence across Thailand, China, Denmark, Australia and the UAE, through area license and master franchise agreements.







2019: **85.9 AAA+** 2018: **85.9 AAA**+













2019: **83.7** AAA 2018: **82.7 AAA** 

2018: **79.7** AAA-

+1.0





2019: **80.5** AAA 2018: **77.0** AAA







2019: **80.4** AAA 2018: **76.6 AA**+





2019: **80.3** AAA 2018: **83.8** AAA

+0.2









2019: **80.3** AAA 2018: **80.1** AAA



coles





2019: **79.7** AAA-2018: **77.4 AA**+



2019: **78.6** AAA-2018: **78.9** AA+



2019: **78.4 AAA**-+0.4 2018: **78.0** AAA-

Brand Finance Retail 50 March 2019 11 10 Brand Finance Retail 50 March 2019

# Brand Finance Retail 50 (USD m).

Тор	50 mc	ost v	valuable retail bra	nds 1-50					
2019 Rank	2018 Rank		Brand Name	Country	2019 Brand Value	Brand Value Change	2018 Brand Value	2019 Brand Rating	2018 Brand Rating
	1	+		United States	\$187,905	+24.6%	\$150,811	AAA-	AAA-
1	2	+	Amazon Walmart	United States	\$67,867	+10.4%	\$61,480	AA+	AAA+
3	3	+	Home Depot	United States	\$47,056	+39.4%	\$33,748	AAA-	AAA-
4	7	<b>†</b>	Lowe's	United States	\$23,938	+49.4%	\$16,024	AAA-	AAA-
5	6	<u>.</u>	IKEA	Sweden	\$21,531	+11.1%	\$19,388	AAA-	AA+
6	4	į	CVS Health	United States	\$21,254	+3.2%	\$20,603	AA+	AA+
7	10	1	Costco	United States	\$17,115	+40.5%	\$12,182	AA	AA-
8	9	1	Target	United States	\$16,483	+20.5%	\$13,679	AA+	AA+
9	8		Walgreens	United States	\$15,930	+2.5%	\$15,546	AA+	AA+
10	13	1	Alibaba	China	\$14,607	+51.1%	\$9,666	AA+	AAA-
11	5	+	JD.com	China	. ,		. ,		
12	12	+	Tesco	United Kingdom		₽		₽	<b>a</b>
13	14	1	Aldi	Germany					
14	18	1	Sam's Club	United States		₽		₽	
15	16	1	7-Eleven	Japan					
16	11	+	Carrefour	France					<b>a</b>
17	17	<b>+</b>	eBay	United States					
18	15	+	Lidl	Germany					<u></u>
19	19	<b>+</b>	Woolworths	Australia					
20	20	+	Coles	Australia					
21	21	<b>+</b>	Publix	United States					
22	23	1	T.J. Maxx	United States					
23	27	1	Ross Dress For Less	United States					
24	24	+	Dollar General	United States					<u></u>
25	30	1	suning.com	China					
26	39	<b>†</b>	Circle K	Canada					<b></b>
27	25	+	Sainsbury's	United Kingdom					
28	33	1	El Corte Inglés	Spain					
29	26	+	Kroger	United States					
30	22	+	Asda	United Kingdom					
31	35	1	Carmax	United States					
32	28	+	Macy's	United States					
33	34	1	AutoZone	United States					
34	29	+	E Leclerc	France					
35	32	+	Kohl's	United States					
36	31	+	Nordstrom	United States					
37	41	1	Safeway	United States					
38	48	1	Marshalls	United States					
39	43	1	Best Buy	United States					
40	36	+	Whole Foods	United States					
41	50	1	O'Reilly Auto Parts	United States					
42	45	1	SPAR	Netherlands	<u> </u>	<u></u>	<u></u>		<u> </u>
43	42	+	Leroy Merlin	France					
44	46	1	Auchan	France	<u> </u>	<u> </u>	<u> </u>	<u> </u>	<u> </u>
45	49	1	Edeka	Germany				₽	<u> </u>
46	40		AEON	Japan	<u> </u>	<u> </u>	<u> </u>	<u> </u>	<u> </u>
47	-	New	COOP	Italy					
48	-	New	Mercadona	Spain	<u> </u>	<u> </u>	<u> </u>	<u> </u>	<u> </u>
49	-	New	Kaufland	Germany	<u> </u>	<u> </u>	<u> </u>	<u> </u>	<u> </u>
50	47	+	Morrisons	United Kingdom					



12 Brand Finance Retail 50 March 2019 13

# **Definitions.**

# Enterprise Value Branded Business Value Walmart 💢 Brand Contribution **Brand** Walmart > Value Walmart >

#### **Brand Value**

#### + Enterprise Value

The value of the entire enterprise, made up of multiple branded businesses.

Where a company has a purely monobranded architecture, the 'enterprise value' is the same as 'branded business value'

#### + Branded Business Value

The value of a single branded business operating under the subject brand.

A brand should be viewed in the context of the business in which it operates. Brand Finance always conducts a branded business valuation as part of any brand valuation. We evaluate the full brand value chain in order to understand the links between marketing investment, brandtracking data, and stakeholder behaviour.

[Walmart]

[Walmart]

[Sam's Club]

[Walmart]

#### + Brand Contribution

The overall uplift in shareholder value that the business derives from owning the brand rather than operating a generic brand.

The brand values contained in our league tables are those of the potentially transferable brand assets only, making 'brand contribution' a wider concept. An assessment of overall 'brand contribution' to a business provides additional insights to help optimise performance.

#### + Brand Value



Brand Finance helped to craft the internationally recognised standard on Brand Valuation - ISO 10668. It defines brand as a marketing-related intangible asset including, but not limited to, names, terms, signs, symbols, logos, and designs, intended to identify goods, services or entities, creating distinctive images and associations in the minds of stakeholders, thereby generating economic benefits.

#### **Brand Strength**

Brand Strength is the efficacy of a brand's performance on intangible measures, relative to its competitors.

In order to determine the strength of a brand, we look at Marketing Investment, Stakeholder Equity, and the impact of those on Business Performance.

Each brand is assigned a Brand Strength Index (BSI) score out of 100, which feeds into the brand value calculation. Based on the score, each brand is assigned a corresponding rating up to AAA+ in a format similar to a credit rating.

Analysing the three brand strength measures helps inform managers of a brand's potential for future success.

# **Brand Strength Index**

Marketing **Investment** 

Widely recognised factors deployed by marketers to create brand loyalty and

market share.

Stakeholder **Equity** 

Perceptions of the brand among different stakeholder groups, with customers being the most important

**Business Performance** 

Quantitative market and financial measures representing the success of the brand in achieving price and volume premium.

# Investment Performance

#### **Marketing Investment**

- A brand that has high Marketing Investment but low Stakeholder Equity may be on a path to growth. This high investment is likely to lead to future performance in Stakeholder Equity which would in turn lead to better Business Performance in the future.
- However, high Marketing Investment over an extended period with little improvement in Stakeholder Equity would imply that the brand is unable to shape customers' preference.

#### Stakeholder Equity

- The same is true for Stakeholder Equity. If a company has high Stakeholder Equity, it is likely that Business Performance will improve in the future.
- However, if the brand's poor Business Performance persists, it would suggest that the brand is inefficient compared to its competitors in transferring stakeholder sentiment to a volume or price premium.

#### **Business Performance**

- Finally, if a brand has a strong Business Performance but scores poorly on Stakeholder Equity, it would imply that, in the future, the brand's ability to drive value will diminish.
- However, if it is able to sustain these higher outputs, it shows that the brand is particularly efficient at creating value from sentiment compared to its competitors.

Brand Finance Retail 50 March 2019 15 14 Brand Finance Retail 50 March 2019

# **Consulting Services.**

**Brand & Business** 

Value

# 1. Valuation: What are my intangible assets worth?

Valuations may be conducted for technical purposes and to set a baseline against which potential strategic brand scenarios can be evaluated.

- + Branded Business Valuation
- + Trademark Valuation
- + Intangible Asset Valuation
- + Brand Contribution

#### 4. Transactions: Is it a good deal? Can I leverage my intangible assets?

Transaction services help buyers, sellers, and owners of branded businesses get a better deal by leveraging the value of their intangibles.

- + M&A Due Diligence
- + Franchising & Licensing
- + Tax & Transfer Pricing
- + Expert Witness

# 2. Analytics: How can I improve marketing effectiveness?

Analytical services help to uncover drivers of demand and insights. Identifying the factors which drive consumer behaviour allows an understanding of how brands create bottom-line impact.

- Market Research Analytics +
- Return on Marketing Investment +
  - Brand Audits +
  - Brand Scorecard Tracking +

# 3. Strategy: How can I increase the value of my branded business?

Strategic marketing services enable brands to be leveraged to grow businesses. Scenario modelling will identify the best opportunities, ensuring resources are allocated to those activities which have the most impact on brand and business value.

- Brand Governance +
- Brand Architecture & Portfolio Management +
  - Brand Transition +
  - Brand Positioning & Extension +

# MARKETING

We help marketers to

investment (ROI) of

and strategies.

brand-based decisions

connect their brands to

business performance by evaluating the return on

RKETING FINANCE


We provide financiers and auditors with an independent assessment on all forms of brand and intangible asset valuations.

TAX



We help brand owners and fiscal authorities to understand the implications of different tax, transfer pricing, and brand ownership arrangements. We help clients to enforce and exploit their intellectual property rights by providing independent expert advice in- and outside of the courtroom.

# **Brand Evaluation Services.**



# How are brands perceived in my category?

Brand Finance tracks brand fame and perceptions across over 30 markets in 10 consumer categories. Clear, insightful signals of brand performance, with data mining options for those who want to dig deeper – all at an accessible price.

# What if I need more depth or coverage of a more specialised sector?

Our bespoke brand scorecards help with market planning and can be designed to track multiple brands over time, against competitors, between market segments and against budgets. Our 30-country database of brand KPIs enables us to benchmark performance appropriately.

# Do I have the right brand architecture or strategy in place?

Research is conducted in addition to strategic analysis to provide a robust understanding of the current positioning. The effectiveness of alternative architectures is tested through drivers analysis, to determine which option(s) will stimulate the most favourable customer behaviour and financial results.

# How can I improve return on marketing investment?

Using sophisticated analytics, we have a proven track record of developing comprehensive brand scorecard and brand investment frameworks to improve return on marketing investment.

# What about the social dimension? Does my brand get talked about?

Social interactions have a proven commercial impact on brands. We measure actual brand conversation and advocacy, both real-world word of mouth and online buzz and sentiment, by combining traditional survey measures with best-in-class social listening.

16 Brand Finance Retail 50 March 2019

Brand Finance Retail 50 March 2019

# **Communications Services.**

#### How we can help communicate your brand's performance in brand value rankings



Brand Accolade - create a digital endorsement stamp for use in marketing materials, communications, annual reports, social media and website. Advertising use subject to terms and conditions.







**MOST VALUABLE RETAIL BRAND** 



**STRONGEST** RETAIL **BRAND** 



**Video Endorsement** – record video with Brand Finance CEO or Director speaking about the performance of your brand, for use in both internal and external communications.



Bespoke Events – organise an award ceremony or celebratory event, coordinate event opportunities and spearhead communications to make the most of them.



**Digital Infographics** – design infographics visualising your brand's performance for use across social media platforms.



**Trophies & Certificates** – provide a trophy and/or hand-written certificate personally signed by Brand Finance CEO to recognise your brand's performance.



Sponsored Content - publish contributed articles, advertorials, and interviews with your brand leader in the relevant Brand Finance report offered



**Media Support** – provide editorial support in reviewing or copywriting your press release, pitching your content to top journalists, and monitoring media coverage.

# Brand Dialogue®



#### Value-Based Communications

With strategic planning and creative thinking, we develop communications plans to create dialogue with stakeholders that drives brand value. Our approach is integrated, employing tailored solutions for our clients across PR, marketing and social media.

#### **SERVICES**

- Research and Insights
- Integrated Communications Planning
- Project Management and Campaign Execution
- Content and Channel Strategy
- Communications Workshops

For more information, contact enquiries@brand-dialogue.co.uk or visit www.brand-dialogue.co.uk



# **BECOME A MEMBER TODAY**

A CONTEMPORARY AND EXCLUSIVE

IN THE HEART OF THE CITY OF LONDON

FOCUS ON MARKETING

CHARACTERFUL SPACE MEMBERS', EVENTS DISCOUNTED ROOM HIRE PRIVATE EVENTS BRANDING MEMBERS

3 Birchin Lane, London, EC3V 9B +44 (0) 207 389 9410 enquiries@brandexchange.com Brand Exchange is a member of the Brand Finance plc group of companies

18 Brand Finance Retail 50 March 2019 Brand Finance Retail 50 March 2019 19

# **Brand Finance Network.**

For further information on our services and valuation experience, please contact your local representative:

Market	Contact	Email	Telephone
Asia Pacific	Samir Dixit	s.dixit@brandfinance.com	+65 906 98 651
Australia	Mark Crowe	m.crowe@brandfinance.com	+61 282 498 320
Canada	Charles Scarlett-Smith	c.scarlett-smith@brandfinance.com	+1 514 991 5101
Caribbean	Nigel Cooper	n.cooper@brandfinance.com	+1 876 825 6598
China	Scott Chen	s.chen@brandfinance.com	+86 186 0118 8821
East Africa	Jawad Jaffer	j.jaffer@brandfinance.com	+254 204 440 053
France	Bertrand Chovet	b.chovet@brandfinance.com	+33 6 86 63 46 44
Germany	Holger Muehlbauer	h.muehlbauer@brandfinance.com	+49 151 54 749 834
India	Savio D'Souza	s.dsouza@brandfinance.com	+44 207 389 9400
Indonesia	Jimmy Halim	j.halim@brandfinance.com	+62 215 3678 064
Ireland	Simon Haigh	s.haigh@brandfinance.com	+353 087 669 5881
Italy	Massimo Pizzo	m.pizzo@brandfinance.com	+39 02 303 125 105
Japan	Jun Tanaka	j.tanaka@brandfinance.com	+81 90 7116 1881
Mexico & LatAm	Laurence Newell	I.newell@brandfinance.com	+52 1559 197 1925
Middle East	Andrew Campbell	a.campbell@brandfinance.com	+971 508 113 341
Nigeria	Tunde Odumeru	t.odumeru@brandfinance.com	+234 012 911 988
Romania	Mihai Bogdan	m.bogdan@brandfinance.com	+40 728 702 705
South Africa	Jeremy Sampson	j.sampson@brandfinance.com	+27 82 885 7300
Spain	Teresa de Lemus	t.delemus@brandfinance.com	+34 654 481 043
Sri Lanka	Ruchi Gunewardene	r.gunewardene@brandfinance.com	+94 114 941670
Turkey	Muhterem Ilgüner	m.ilguner@brandfinance.com	+90 216 352 67 29
UK	Richard Haigh	rd.haigh@brandfinance.com	+44 207 389 9400
USA	Laurence Newell	I.newell@brandfinance.com	+1 917 794 3249
Vietnam	Lai Tien Manh	m.lai@brandfinance.com	+84 90 259 82 28

**T:** +44 (0)20 7389 9400

E: enquiries@brandfinance.com

www.brandfinance.com

