**EXCERPT** from the Digital IQ Index®: Personal Care | China To access the full report, contact membership@L2ThinkTank.com



DIGITAL IQ INDEX:

Personal Care

January 14, 2014

NYU Stern

**SCOTT GALLOWAY** 

China

© L2 2014 L2ThinkTank.com

# It's Complicated...

The \$41 billion Personal Care market in China has enjoyed mid-double digit growth rates over the last decade.¹ Growth in Q3 2013 slowed to 7.1 percent, on par with GDP.² While foreign brands dominate, and in many cases have introduced the product category, there has been mixed success. Revlon and L'Oreal's Garnier brand recently announced they are exiting the market,³ citing positioning and cost challenges. Global brands all face the same dilemma: how to continue to grow while protecting their rear flank from local brands in a market with tepid IP protection and requiring highly local marketing.

### The Moat?

Digital competence may be the moat as e-commerce's share of retail in the personal care category is four times greater than in mature markets (8 percent vs. 2 percent)<sup>4</sup> and domestic brands struggle online. Local Chinese Personal Care brands registered the lowest average IQs for native brands in any L2 Digital IQ Index® to date. With Personal Care e-commerce up tenfold in five years and some categories (e.g., diapers) registering 25 percent of their sales online, they are going to have to figure it out.<sup>5</sup>

Competition is severe, and brands are setting up flagship stores on native e-tailers and collaborating with global e-tailers to broaden their retail footprint online. Rapidly improving online payment and fulfillment infrastructure signal continued growth. Walmart-backed e-tailer Yihaodian has introduced Sina Weibo delivery tracking, one-hour delivery windows, and e-fapiao (electronic invoice) in Shanghai. In April, China's biggest e-commerce platform, Alibaba, purchased an 18 percent stake in leading microblogging platform Sina Weibo. The mother of all commerce plays now provides centralized social login and targeted advertising opportunities across its ecosystem. Mobile social platforms including WeChat leverage mobile payment and loyalty programs to blur the line between online and offline sales.

- 1 Furomonitor International
- 2. "FMCG slowdown stabilises in China," Kantar World panel, October 24, 2013.
- 3. "Garnier to Exit China," Jennifer Weil, Women's Wear Daily, January 8, 2014.
- 4. Euromonitor International.
- 5. Bain & Company & Kantar World panel, October 2013.
- 6. "Blossom for FMCG e-tailing in China, Taiwan and Korea," Kantar World panel, November 27, 2013.
- 7. "Sina Weibo Launches Order Tracking Functionality, Yihaodian First To Try," 163 Tech, July 8, 2013.
- 8. "Yihaodian Relaunches 'Timed Delivery' Within One Hour," 163 Tech, November 21, 2013.
- 9. "Shanghai Becomes E-Fapiao Test City, Yihaodian Among First To Experiment," 163 Tech, December 31, 2013.
- 10. "Alibaba Released Weibo for Taobao with Sina," China Internet Watch, August 5, 2013.

## Annual Growth of Urban Shoppers' Total Spending on FMCG



Source: Kantar Worldpanel; Bain & Company analysis

### E-Commerce as a Percentage of Total Sales by Personal Care Category





### Work to Do

Personal Care conglomerates are some of the biggest advertisers in China, but digital investment is relatively anemic. Procter & Gamble spent 378.7 million RMB (\$62.6 million), Unilever 258 million RMB (\$42.6 million), and L'Oréal 234.27 million RMB (\$38.7 million) on digital advertising in 2012.11 still a fraction of overall media spend.

Overall, there is work to do:

- Just a handful of brands' products (3 percent) could not be purchased through Tmall and Jingdong, and all products are being sold on Yihaodian. Tmall remains the e-commerce platform of choice with 78 percent of Index brands selling on branded stores on the platform. However, many fail to promote e-commerce on their brand sites and Sina Weibo pages. Just over half of the brand sites link to Tmall for purchase.
- A third of brand sites have broken links or link to expired content, resulting in an average bounce rate of 53 percent. Buggy features, including incorrect display of Chinese characters, undermine brand credibility.
- Just over half of the Index brand sites appear as the first organic result on Baidu for brand queries, and only a quarter are returned in the top spot on burgeoning So.com.
- 92 percent of Index brands maintain a presence on Weibo, but just half are present on mobile platform WeChat. Less than a quarter are active on Renren, Kaixin, Qzone, Douban, and other emerging platforms.

## Digital IQ = Shareholder Value

Our thesis is that digital competence is a forward-looking indicator of success in the Personal Care market in China. This study attempts to quantify the digital performance of 73 global and local brands across key Personal Care categories. Our aim is to provide a robust tool to diagnose digital strengths and weaknesses and help managers achieve greater return on incremental investment. Like the medium we are assessing, our methodology is dynamic and we hope you reach out with comments that improve our approach and findings.

### SCOTT GALLOWAY

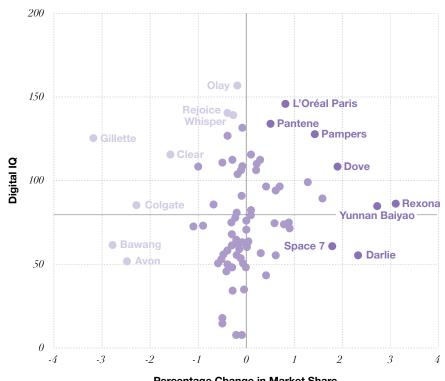
Professor of Marketing, NYU Stern Founder, L2

scott@stern.nvu.edu

### 11. "2012-2013 China Online Advertising Report," iResearch, June 4, 2013.

### Digital IQ vs Percentage Change in Market Share **China Personal Care**

2010-2012, n=73



## **About the Ranking**

## The Methodology

30%

Site & E-Commerce

Localization of Site Features (20%)

### **Technology:**

Load time, Analytics, Videos, Hosting Location, Content/ Interactivity, No Bugs/Errors Found

### Navigation/Customer Service & Store Locator:

Persistent Nav, Filters, Site Search, FAQs, Webform & Customer Service Number, On-Site Locator

#### **Product Page:**

Usage Info, Awards, Merchandising, Video, Content, Cross-sell, Sharing, Reviews, Integration of Chinese Social Media

#### E-Commerce:

E-tailer presence; Sophistication of e-commerce handoff

Tmall Brand Shop Presence & Sophistication (10%)

#### Content & Functionality:

Brand Culture, Video, UGC, Tutorial & Interactive Features, Sampling & Couponing

### **Engagement:**

Number of Reviews & Followers, Weitao & Bangpai

25%

## Social Media

Brand Presence, Community Size, Content, and Fngagement

#### Sina Weibo (10%):

Page Size & Growth, Post Frequency, Engagement Rate, Tabs & Applications, Content and Functionality

#### WeChat (5%):

Content and Functionality

### Douban/Renren/Tencent Weibo (5%)\*:

Page Size & Growth, Tabs & Applications, Content and Functionality

### Youku/Tudou (5%):

Views & Growth, Number of Uploads, Viral Videos

\*Only when applicable

30%

## Digital Marketing

Search, Display, and Email Marketing Efforts

### Search (20%):

SEM and SEO on Baidu, So.com

Search Visibility & Brand Investment on E-tailers (Tmall, Jingdong, Yihaodian, Taobao)

### BBS, Social, and Baidu Buzz (5%):

Brand Product Reviews and Popularity on BBSs (Yoka, OnlyLady, Pclady, Rayli, Baidu Tieba)
Brand Mentions on Sina Weibo & Average Daily

Searches on Baidu

### Advertising & Innovation (5%):

Cross-Platform Brand Initiatives
Online & Offline Synergies

15%

## Mobile

Compatibility and Marketing on Smartphones and Tablets

#### Mobile Site (5%):

Compatibility of China Site, Functionality, Transaction Capability

#### Mobile Search (5%):

SEO & SEM on Baidu & So.com

#### Mobile Apps (5%)\*:

Availability in China, Popularity, Functionality



\*Only when applicable

## **Digital IQ Classes**

### Genius 140+

Digital competence is a point of competitive differentiation; successful multichannel, digital campaigns; functional sites that drive to e-tailers; strong social presence and e-commerce integration across platforms.

### **Gifted** 110–139

Brands are experimenting across e-tailers, mobile, traditional and emerging social media platforms.

## Average 90–109

Digital presence is siloed by dimensions.

## Challenged 70-89

Chinese-specific digital presence lacks inspiration.

### Feeble < 70

Investment does not match opportunity.

## Genius, Gifted, Average

RANK	BRAND	DIGITAL IQ
1	OLAY° Procter & Gamble	Genius 157
2	L'ORÉAL PARIS	146
3	Rejoice.  Procter & Gamble	141

RANK	BRAND	DIGITAL IQ	RANK	BRAND	DIGITAL IQ
4	whisper Procter & Gamble	Gifted 139	10	Chead & shoulders Procter & Gamble	116
5	PROTENE Procter & Gamble	134	12	Unicharm	113
6	SASSOON Procter & Gamble	132	12	Oral-B®	113
7	Pampers. Procter & Gamble	129	14	Crest.  Procter & Gamble	112
8	<b>NIVEA</b> Beiersdorf	127	15	Dove. Unilever Group	Average 109
9	<b>Gilleffe</b> Procter & Gamble	126	15	Johnson & Johnson	109
10	CLEAR Unilever Group	116	15	Safeguard Procter & Gamble	109

GENIUS

Olay L'Oréal Paris Rejoice

> GIFTED Whisper Pantene

Vidal Sassoon
Pampers
Nivea
Gillette
Clear
Head & Shoulders

Mamy Poko
Oral-B
Crest
AVERAGE

Dove
Johnson's Baby
Safeguard
Huggies
Lady Care
Lynx
Mentholatum
gf
Longliqi
Schwarzkonf

Lux Oréal Professionnel

CHALLENGED
Syoss
Lafang
Rexona

nnan Baiyao
Kotex
Camay
Decolor
Clean & Soft
Fuyanjie
Hygienix
Sensodyne

Zhonghua Systema Blue Moon

Slek

FEEBLE Maestro Sunsilk

Bawang ngmianzhen k Wilkinson Space 7 Lesening

Listerine Liushen Sofy Gatsby Hearttex

Hearttex Darlie Anerle Avon Bioré

Bioré Glister Liubizhi amboo Salt

G&H Body Series Breeze

Johnson's Body Care Heimei adidas

adidas Fa Stayfree 7ici



## **Average, Challenged**

RANK	BRAND	DIGITAL IQ	RANK	BRAND	DIGITAL IQ	RANK	BRAND	DIGITAL IQ
18	Kimberly-Clark	107	25	Unilever Group	94	32	Kotex Kimberly-Clark	82
18	C-Bons	107	26	L'ORÉAL PROFESSIONNEL L'Oréal Groupe	91	33	CAMAY  Procter & Gamble	80
18	LYNX Unilever Group	107	27	SYOSS Henkel AG & Co.	Challenged 89	33	Decolor Decolor Guangzhou DeColor Cosmetics	80
21	Mentholatum  Rohto Pharmaceutical	105	28	La Fang International Group	86	35	C&S Clean & Soft 中顺洁系 Guangdong Zhongshun Paper Industry Group	75
22	多高夫 <sup>®</sup> Shanghai Jahwa United	100	28	Rexona Unilever Group	86	35	Fuyanjie 妇炎洁	75
23	<b>Longliqi</b> Jiangsu Longliqi Group	97	30	Colgate*	85	35	Livelents  CIMIC Holdings Shanghai	75
23	Schwarzkopf PROFESSIONAL Henkel AG & Co.	97	30	大事も移 YUNNAN BAIYAO Yunnan Baiyao Group	85	38	SENSODYNE*  GlaxoSmithKline	74

GENIUS

Reinice

GIFTED Whisper

Nivea Clear Mamy Poko

AVERAGE

Huggies Lady Care Mentholatum Longliqi Schwarzkopf

Lux L'Oréal Professionnel CHALLENGED

Slek

FEEBLE

Bawang Liushen Hearttex

Body Series Breeze Heimei adidas



## Challenged, Feeble

RANK	BRAND	DIGITAL IQ	RANK	BRAND	DIGITAL IQ	RANK	BRAND	DIGITAL IQ
38	Vinda International Holdings	74	46	SUNSILK Unilever Group	65	52	LISTERINE Johnson & Johnson Inc	59
40	SIEK 舒蕾 <sup>*</sup> Beiersdorf	73	47	<b>Kimberly-Clark Corp</b>	63	52	Liushen Shanghai Jahwa United Co Ltd	59
40	Zhonghua Unilever Group	73	48	BAWANG Bawang (Guangzhou) Co Ltd	62	55	Unicharm Corp	57
42	Systema 细齿洁 Lion Corp.	72	49	Liangmianzhen Liuzhou Liangmianzhen Co Ltd	61	56	GATSBY Mandom Corp	56
43	Blue Moon Guangzhou Blue Moon Co.	71	49	Schick  Energizer Holdings Inc	61	56	Hengan International Group Co Ltd	56
43	<b>舒容</b>	71	49	Hengan International Group Co Ltd	61	58	<b>DARIE</b> Colgate Palmolive Co	55
45	Flae- 大下の 美寿 Beiersdorf	Feeble 68	52	Lesening  Dencare (Chongqing) Oral Care Co Ltd	59	59	Hengan International Group Co Ltd	54

GENIUS

Ulay L'Oréal Paris

> **GIFTED** Whisper

Whisper Pantene Vidal Sassoon Pampers Nivea Gillette Clear

Mamy Poko Oral-B Crest

AVERAGE
Dove
Johnson's Baby
Safeguard
Huggies
Lady Care
Lynx
Mentholatum
gf
Longliqi

Schwarzko Li 'Oréal Professionn

CHALLENGED

Lafang Rexona

Colgate
unnan Baiyao
Kotex
Camay
Decolor
Clean & Soft
Fuyanjie
Hygienix
Sensodyne
Vinda

Blue Moon Saky FEEBLE

Maestro Sunsilik Kleenex Bawang Liangmianzhen Schick Wilkonon Space Lesening Listerine Liushen Sofy Gatsby Hearttex

Anerle Avon Bioré Glister Liubizhi

Liubizhi Bamboo Salt G&H Body Series

Breeze Johnson's Body Care Heimei

adidas Fa Stayfree



### **Feeble**

RANK	BRAND	DIGITAL IQ	RANK	BRAND	DIGITAL IQ
60	Avon Products Inc	52	67	Breeze Asia Pulp & Paper Co Ltd	43
60	Bioré Kao Corp	52	68	Johnson & Johnson Inc	35
62	glister™ Amway Corp	50	69	黑妹 Heimei  Masson Co Ltd	34
62	Cuangzhou Liby Enterprise Group Co Ltd	50	70	adidas Coty Inc	18
64	竹	48	71	Fa. Henkel AG & Co KGaA	14
64	body lotion  Amway Corp	48	72	Stayfree: Johnson & Johnson Inc	8
66	BODY SERIES™  Amway Corp	46	72	Zici Zhongshan Magic Co Ltd	8

L'Oréal Paris
Rejoice
GIFTED
Whisper
Pantene
Vidal Sassoon
Pampers
Nivea
Gillette
Clear
Head & Shoulders
Mamy Poko
Oral-B
Crest
AVERAGE
Dove
Johnson's Baby
Safeguard
Safeguard Huggies Lady Care
Safeguard Huggies Lady Care Lynx
Safeguard Huggies Lady Care
Safeguard Huggies Lady Care Lynx Mentholatum gf
Safeguard Huggies Lady Care Lynx Mentholatum gf Longliqi
Safeguard Huggies Lady Care Lynx Mentholatum gf Longliqi Schwarzkopf
Safeguard Huggies Lady Care Lynx Mentholatum gf Longliqi Schwarzkopf Lux
Safeguard Huggies Lady Care Lynx Mentholatum gf Longiliqi Schwarzkopf Lux L'Oréal Professionnel
Safeguard Huggies Lady Care Lynx Mentholatum gf Longliqi Schwarzkopf Lux

GENIUS

Slek Zhonghua Systema Blue Moon Saky FEEBLE

Fuyanjie Hygienix Sensodyne

Lafang Rexona

Bawang ngmianzhen ck Wilkinson Space 7 Lesening Listerine Liushen

Gatsby
Hearttex
Darlie
Anerle
Avon
Bioré
Glister

Glister Liubizhi Bamboo Salt G&H Body Series

Breeze Johnson's Body Care Heimei adidas

Fa Stayfree Zici

# **Key Findings**

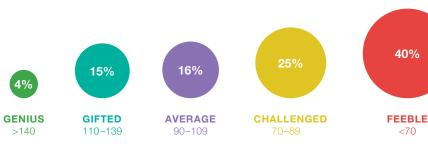
## **Digital IQ Distribution**

Sixty-five percent of Personal Care brands in China fall into the Challenged or Feeble class, constrained by outdated sites, limited social commerce integration, and a fragmented approach to e-commerce. As local Chinese brands focus on traditional media, global entrants best them online. The 23 local brands in the Index record an average IQ of 67, the lowest native brand scores of any Digital IQ Index® study.

The Men's Grooming sector, unaffected by the economic slowdown in China, <sup>12</sup> posted the highest average IQ, 112. Oral Care and Deodorant brands bring up the rear with average IQs of 69 and 68, respectively.

# Digital IQ Distribution by Class Percent of China Personal Care Brands per Digital Class



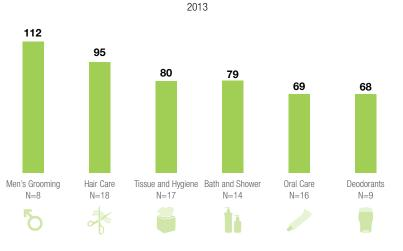


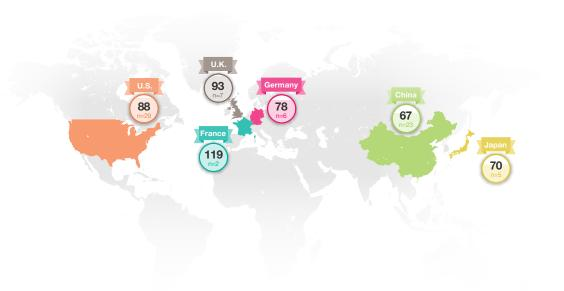
## China Personal Care Average Digital IQ by Parent Country of Headquarters

**Countries with More Than One Brand Represented** 

2013

# Average Digital IQ by Product Category China Personal Care





# **Key Findings** Site -



## Site Technology and Functionality

All but four global brands (Adidas, Fa, Johnson's Body, Stayfree) in the Index maintain a Chinese brand site featuring country-specific content. Of these, 60 percent are ICP-licensed and hosted in China. Unlike prestige brand sites, which suffer average load times of 24.1 seconds, Personal Care brand site load times average just 3.3 seconds (vs. global average of 1.8 seconds).

A third of sites have broken links or links to expired content, resulting in an average bounce rate of 53 percent. Buggy features, including inaccurate Chinese characters, erode brand credibility.

Stale content and lackluster functionality result in an average of three page views per visitor across Personal Care brand sites. Just 30 percent of sites refreshed their home page during the one-month data collection period, and only four brands updated promotions and campaigns. More than half of sites with "News" sections did not post content in the second half of 2013.

Although 44 percent of Chinese consumers base purchase decisions on opinions of strangers,<sup>13</sup> just 7 percent of sites feature user reviews. One in five brand sites do not offer any customer service options. Just 9 percent offer store locators, missing an opportunity to drive offline traffic. Yunnan Baiyao is the lone brand offering direct-to-consumer e-commerce and live chat.



### **China Personal Care Brand Sites: Customer Service**

November 2013, n=69

















 <sup>&</sup>quot;Meet the New Chinese Consumer," Jeffrey I. Beg, Tzeh Chyi Chan and Xuyu Chen, Accenture, February 2013.



## Key Findings Social Media -

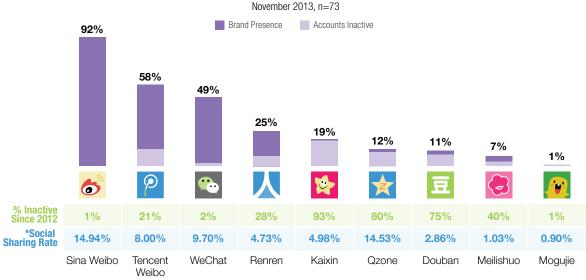
# \*

## **Social Landscape**

The Chinese social landscape is dynamic and fragmented, making it difficult to reach and influence consumers at scale. Ninety-five percent of Internet users living in top-tier cities use social media sites. Chinese consumers spend 46 minutes/day on social media, compared to seven minutes in Japan and 37 minutes in the U.S.14 Although social media platforms have proliferated, ownership is beginning to consolidate. Building off its successful instant messaging tool QQ, social commerce giant Tencent boasts mobile messaging and payment platform WeChat. E-commerce powerhouse Alibaba entered the social game with a minority stake in microblogging platform Sina Weibo, the platform of choice for Personal Care brands. Ninety-two percent of Index brands maintain a presence on Weibo, twice the presence on WeChat. After taking an ownership stake in April 2013,15 Alibaba linked accounts with Sina Weibo to provide their nearly 130 million common users with a better social commerce experience.16

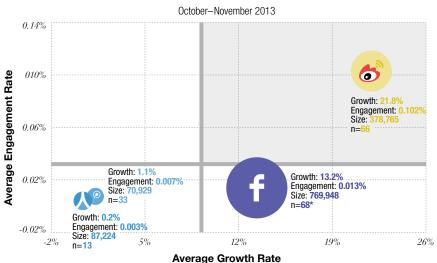
### **Chinese Social Media Platform Adoption**

### Percentage of China Personal Care Brands Present on the Following:



"Top China Social Sharing Websites in July 2013," China Internet Watch, September 4, 2013.

## Average Page Size, Growth, and Fan Engagement China Personal Care Brands Across All Social Media Platforms



 <sup>&</sup>quot;China's Social-Media Boom," Cindy Chiu, Davis Liu, and Ari Silverman, McKinsey & Co., May 2012

<sup>15. &</sup>quot;Alibaba Released Weibo for Taobao with Sina," China Internet Watch, August 5, 2013.

<sup>16. &</sup>quot;Alibaba and Sina Weibo Jointly Explore Social E-commerce," iResearch, August 20, 2013.

<sup>\*</sup>U.S. equivalent in 2013 Digital IQ Index®: Personal Care

Note: Listerine Sina Weibo has been excluded in calculating average growth rate (21.8% vs. otherwise 621%)



# **Key Findings** *Digital Marketing*



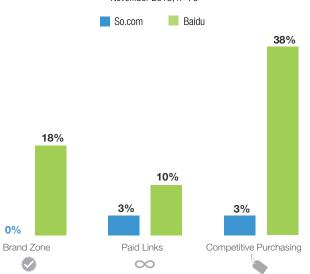
## **Paid Search**

Personal Care brands are not aggressively engaging in paid search on Baidu or So.com. Just 18 percent of the brands purchase Brand Zones on Baidu, and 3 percent on So.com. One in ten brands promote paid links, and 38 percent purchase against competitors on Baidu. Liushen and L'Oréal Paris are the only brands engaging in paid search against their own brand terms as well as competitors on So.com. E-commerce giants have picked up the slack and control 85 percent of paid real estate for brand terms on Baidu and 96 percent on So.com. Among them, Walmart-owned Yihaodian is the most active e-tailer, buying against nearly half of brand term searches on Baidu and 67 percent on So.com.



## Percentage of Brands Employing: Paid Search Tactics

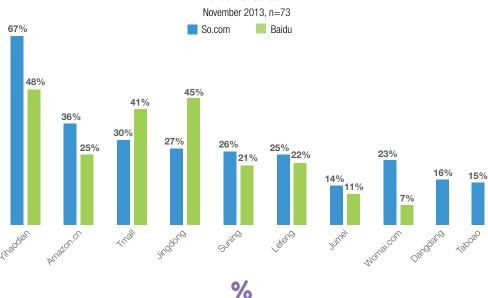
Baidu vs. So.com November 2013. n=73





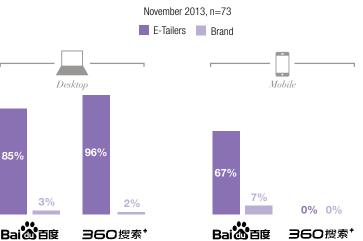
### E-Tailers Engaging in Paid Search Against China Personal Care Brand Terms

Baidu vs. So.com



## Average Percentage of First Page Paid Search Real Estate

**China Personal Care Brand Term Searches** 



# **Key Findings** *Mobile*

### **Mobile**

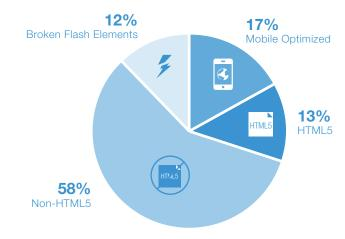
Fifteen percent of mobile searches in China in 2012 were shopping-related, and 9 percent of those centered on Personal Care and Beauty.<sup>17</sup> However, only 17 percent of Personal Care brands have mobile-optimized sites. Half of mobile sites offer click-to-call customer service numbers, and a quarter provide one-click email for customer service. More than half of mobile sites direct traffic to e-tailers' mobile shopping platforms, most notably Tmall, for purchase.

Mobile shopping in China surged 142 percent year-over-year in Q3 2013.<sup>18</sup> However, investing in a mobile-optimized e-commerce brand site or mobile app can be costly. Optimizing Tmall shops for mobile and leveraging WeChat may be more effective mobile investments. On November 11, Single's Day, the equivalent of Cyber Monday in the U.S., mobile payments accounted for 32 percent of total sales on Taobao and Tmall, an 842 percent increase year-over-year.<sup>19</sup> Consumers in Beijing, Shanghai, Shenzhen, and Guangzhou placed 80,000 Single's Day orders through WeChat in collaboration with e-commerce site Yixun.<sup>20</sup>

Tmall allows brands to display scannable QR codes to access shops on Taobao mobile app. Seventy percent of Tmall brand shops use Weitao for marketing and CRM on mobile. Just nine Tmall brand shops encourage mobile shopping by promoting QR codes for mobile-exclusive offers. Forty-four percent of brands already use WeChat for sampling and contests, and 8 percent manage CRM and loyalty programs for driving fans to purchase. However, despite WeChat's new shopping policy, banning Tmall/ Taobao links, 31 percent of brands still link to Tmall mobile for purchase.

## Mobile Site Adoption China Personal Care

November 2013, n=69





Olay's UGC photo campaign on niche B2C Beauty e-tailer Lefeng lets users customize gift boxes by submitting a photo to the e-tailer's WeChat.



On Tmall, local Hair Care brand Longliqi offers a dedicated mobile section on Tmall shop so fans can scan QR codes to access mobile site, shop on the Tmall mobile app, and receive mobile exclusive deals.

 <sup>&</sup>quot;Leveraging mobile's personal and complex potential requires deep understanding," Milward Brown.

<sup>18. &</sup>quot;Mobile Shopping Leads the Future of E-commerce," iResearch, May 30, 2013.

<sup>19. &</sup>quot;Chinese National E-Commerce Day breaks all records," Kyle Chi, 2013.

 <sup>&</sup>quot;WeChat Helps Tencent Make Over HK\$637m in Single's Day Sales," Jeremy Blum, South China Morning Post, November 13, 2013.

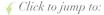


## **Table of Contents**



Click logo to return here.





## 5 Methodology

## 6 Digital IQ Rankings

- 6 Genius
- 9 Gifted
- 9 Average
- 10 Challenged
- **11** Feeble

## **14** Key Findings

- 14 Digital IQ Distribution
- 15 Enterprise Value

### ☐ Site & E-Commerce

- 17 E-Tailers
- 18 Tmall
- 20 Other E-Tailers: Jingdong, Yihaodian, Amazon.cn, Suning, and Dangdang
- 22 Site Technology and Functionality
- 23 Email, Loyalty, and CRM

### **※** Social Media

- 24 Social Landscape
- 25 Sina Weibo
- 28 WeChat
- 30 Tencent Weibo and Qzone
- **31** The Alibaba Ecosystem: WeiTao, Laiwang, Bangpai, Tao Jianghu, Meilishuo, and Mogujie
- 32 The Traditional SNS: Renren, Kaixin, and Douban
- 33 Video

## Digital Marketing

- 35 Search
- 36 Paid Search
- 37 Baidu: Baike and Zhidao and Weigou
- **38** Product Search Engine
- 39 Third-Party BBS Sites

### Mobile

41 Mobile

## 42 Flash of Genius

- 42 Rejoice: Show Your Love
- 43 Liushen: Love Summer
- 44 Lynx: Online/ Offline Synergies
- 45 Olay: Journey of Love
- **46** Listerine: The Camera Tastes the Food Before Your Mouth Does
- 47 Johnson's Baby: New Mothers Community
- 48 P&G and Amway: BBS Sites
- 49 Pampers: CRM Program

## 50 L2 Team

## 51 About L2

## **About L2**

?

## L2 is a think tank for digital innovation.

We are a membership organization that brings together thought leadership from academia and industry to drive digital marketing innovation.



### RESEARCH

**Digital IQ Index®:** The definitive benchmark for online competence, Digital IQ Index® reports score brands against peers on more than 600 quantitative and qualitative data points, diagnosing their digital strengths and weaknesses.

**L2 Collective®:** Series of benchmarking reports designed to help member brands better understand resources, human capital, budgets, and priorities supporting digital strategies.



### **EVENTS**

**Forums:** Big-picture thinking and game-changing innovations meet education and entertainment. The largest gatherings of prestige executives in North America.

300+ attendees

**Clinics:** Executive education in a classroom setting with a balance of theory, tactics, and case studies.

120-180 attendees

Working Lunches: Members-only lunches led by digital thought leaders and academics.

Topic immersion in a relaxed environment that encourages open discussion.

40–80 attendees



#### CONSULTING

**Advisory Services:** L2 works with brands to garner greater return on investment in digital initiatives. Advisory work includes Digital Roadmaps, Social Media Strategy, and Organizational Strategy engagements.



### **MEMBERSHIP**

For membership info and inquiries: membership@L2ThinkTank.com

Upcoming Events

### **LUNCH: FOCUS 2014**

January 14, 2014 · Paris

### **BREAKFAST: FOCUS 2014**

January 15, 2014 · London

#### LUNCH: RESEARCH BRIEFING

January 20, 2014 · Singapore

#### CLINIC: AMAZON

January 23, 2014 · New York City

### BREAKFAST: LEADERSHIP BREAKFAST

February 4, 2014 · New York City

Upcoming Research

### DIGITAL IQ INDEX® REPORTS:

Sportswear

Beauty: France

Food

Beer

Beauty: UK

Spirits

Beauty: Germany

Beauty: China

### L2 INTELLIGENCE REPORTS:

Amazon

Mobile

Tablets

**EXCERPT** from the Digital IQ Index®: Personal Care | China To access the full report, contact membership@L2ThinkTank.com



A THINK TANK

for DIGITAL INNOVATION

51 East 12th Street, 2nd Floor

**L2ThinkTank.com** info@L2ThinkTank.com

© L2 2014 L2ThinkTank.com Reproductions Prohibited
This report is the property of L2 Think Tank. No copyrighted materials may
be reproduced, redistributed, or transferred without prior consent from L2. L2
reports are available to L2 Members for internal business purposes.